

Date: 9th July 2018

BSE Limited Listing Operations Phiroze Jeejeebhoy Towers, Dalai Street. Mumbai - 400 001 Maharashtra, India

BSE Script Code: 532864

National Stock Exchange of India Limited Listing Department, Exchange Plaza,

Bandra Kurla Complex, Bandra (E), Mumbai - 400 051 Maharashtra, India

NSE Script Code: NELCAST

Dear Madam / Sir

Sub: Disclosure pursuant to Regulation 30 of the Securities and Exchange Board of India (Listing Obligations and Disclosure Requirements)

Regulations, 2015 ("SEBI Listing Regulations")

Pursuant to Regulation 30 read with Schedule III of the SEBI Listing Regulations, please find enclosed copy of the presentation to be made to the analyst/ institutional investors.

We request you to take the above on record.

Thanking you,

Yours faithfully. For NELCAST Ltd

(S.K.SIVAKUMAR) **Company Secretary**

159, TTK ROAD, ALWARPET, CHENNAI - 600 018. INDIA

Tel.:+91-44-2498 3111/2498 4111 Fax: 91-44-24982111 e-mail:nelcast@nelcast.com; web: www.nelcast. com

CIN: L27109AP1982PLC003518

IATF 16949 : 2016 * ISO 14001 : 2015 * ISO 50001 : 2011



Corporate Presentation











Disclaimer

The views expressed here may contain information derived from publicly available sources that have not been independently verified, and no representation or warranty is made as to the accuracy, completeness, reasonableness or reliability of this information. This presentation should not be relied upon as a recommendation or forecast by Nelcast Limited and any of their subsidiaries, joint ventures and associates and cannot be relied upon as a guide to future performance.

This presentation contains 'forward-looking statements' – that is, statements related to future, not past, events. In this context, forward-looking statements often address our expected future business and financial performance, and often contain words such as 'expects,' 'anticipates,' 'intends,' 'plans,' 'believes,' 'seeks,' or 'will.' Any forward looking information in this presentation including, without limitation, any tables, charts and/or graphs, has been prepared on the basis of a number of assumptions which may prove to be incorrect. Forward–looking statements by their nature address matters that are, to different degrees, uncertain. These uncertainties may cause our actual future results to be materially different that those expressed in our forward-looking statements. We do not undertake to update our forward-looking statements. We caution you that reliance on any forward-looking statement involves risk and uncertainties, and that, although we believe that the assumption on which our forward-looking statements are based are reasonable, any of those assumptions could prove to be inaccurate and, as a result, the forward-looking statement based on those assumptions could be materially incorrect.

In no event shall the Company or its directors be responsible to any person or entity for any loss or damage, whether direct, incidental, consequential or otherwise, arising out of access or use or dissemination of information contained in this presentation, including, but not limited to, loss of profits. No representation, warranty, guarantee or undertaking (express or implied) is made as to, and no reliance should be placed on, the accuracy, completeness or correctness of any information, including any estimates, targets and opinions, contained herein, and no liability whatsoever is accepted as to any errors, omissions or misstatements contained herein and, accordingly, none of the Company, its advisors and representative and any of its or their affiliates, officers, directors, employees or agents, and anyone acting on behalf of such persons accepts any responsibility or liability whatsoever, in negligence or otherwise, arising directly or indirectly from this presentation or its contents or otherwise arising in connection therewith.

You must make your own assessment of the relevance, accuracy and adequacy of the information contained in this presentation and must make such independent analysis as you may consider necessary or appropriate for such purpose. Any opinions expressed in this presentation are subject to change without notice and past performance is not indicative of future results. By attending this presentation, you acknowledge that you will be solely responsible for your own assessment of the market and the market position of the Company and that you will conduct your own analysis and be solely responsible for forming your own view of the potential future performance of the Company's business.

The information in this presentation has been prepared for use in presentations by Company for information purposes only and does not constitute, or should be regarded as, or form part of any offer, invitation, inducement or advertisement to sell or issue, or any solicitation or any offer to purchase or subscribe for, any securities of the Company in any jurisdiction, including the United States and India, nor shall it, or the fact of its distribution form the basis of, or be relied on in connection with, any investment decision or any contract or commitment to purchase or subscribe for any securities of the Company in any jurisdiction, including the United States and India. This presentation does not constitute a recommendation by the Company or any other party to sell or buy any securities of the Company. This presentation and its contents are not and should not be construed as a prospectus or an offer document, including as defined under the Companies Act, 2013, to the extent notified and in force or an offer document under the Securities and Exchange Board of India (Issue of Capital and Disclosure Requirements) Regulations, 2009 as amended.

This presentation contains certain supplemental measures of performance and liquidity that are not required by or presented in accordance with Indian GAAP, and should not be considered as an alternative to profit, operating revenue or any other performance measures derived in accordance with Indian GAAP or an alternative to cash flow from operations as a measure of liquidity of the Company.

By accessing this presentation, you accept this disclaimer and any claims arising out of the use of the information from this presentation shall be governed by the laws of India and only the courts in Gudur, and no other courts, shall have jurisdiction over the same.

In this presentation, the financial information of the Company for Fiscals 2018 and 2017 are derived from the Company's audited financial statements prepared in accordance with Ind AS ("Ind AS Financial Information"), and the financial information of the Company for Fiscal 2016 is derived from the Company's audited financial statements prepared in accordance with Indian GAAP ("IGAAP Financial Information"). The Ind AS Financial Information may not be comparable with the historical IGAAP Financial Information, included in this presentation.

Company Overview

- Established in 1982, Nelcast engages in manufacturing and sales of Spheroidal Graphite (SG) Iron Castings, Ductile Iron (DI) and Grey Iron (GI) castings
- Caters to clients in heavy commercial vehicle, tractor, offhighway and railways industry
- Product portfolio includes transmission case, centre housing, rear axle housing and hydraulic lift cover; Supplies ribbed plates and brake discs for metro rail projects and railways
- Owns two (2) manufacturing plants at Ponneri, TN and Gudur, AP; Well connected by roads to Ports and Airports
- Experienced and qualified promoters including Mr. P
 Deepak (Master and Bachelor of Science from Northwestern University, MBA from Kellogg School of Management)
- Strong credit rating: ICRA A+ on Long Term borrowings

Industries Served and Products

Tractor Components

Commercial Vehicle
Axle Components

Powertrain Components

Off Highway Equipment

Railways



Key Financials¹ (INR Cr)

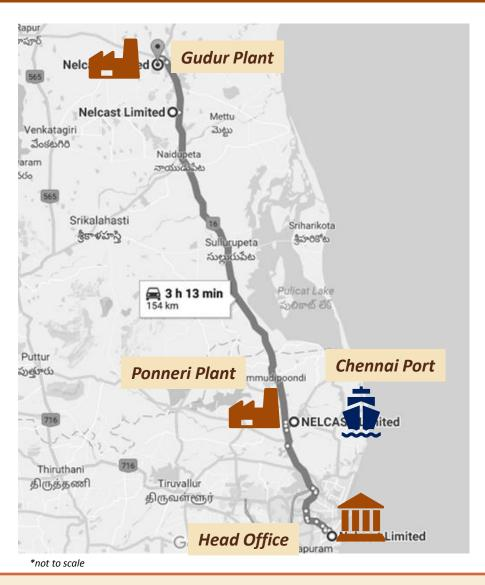
INR Cr	FY16 ²	FY17 ²	FY18 ²		
Total Revenue*	563	579	749		
Growth%	-	2.8%	19.0%		
EBITDA ³	66	69	76		
EBITDA Margin%	11.7%	11.8%	10.1%		
PAT	32	34	38		
PAT Margin%	5.7%	5.9%	5.1%		
*Excluding Excise Duty; Including Other Income					

^{1.} Audited, Consolidated financial statements

^{2.} FY16 figures are in Indian GAAP, FY17 and FY18 figures are in Ind AS

^{3.} EBITDA = Profit Before Tax + Finance Cost + Depreciation

Manufacturing Facilities





Manufacturing Facilities:

Gudur, AP; Ponneri, TN with machining capabilities



Product Range:

- Ductile Iron Castings
- Grey Iron Castings



Employees: 1,035#

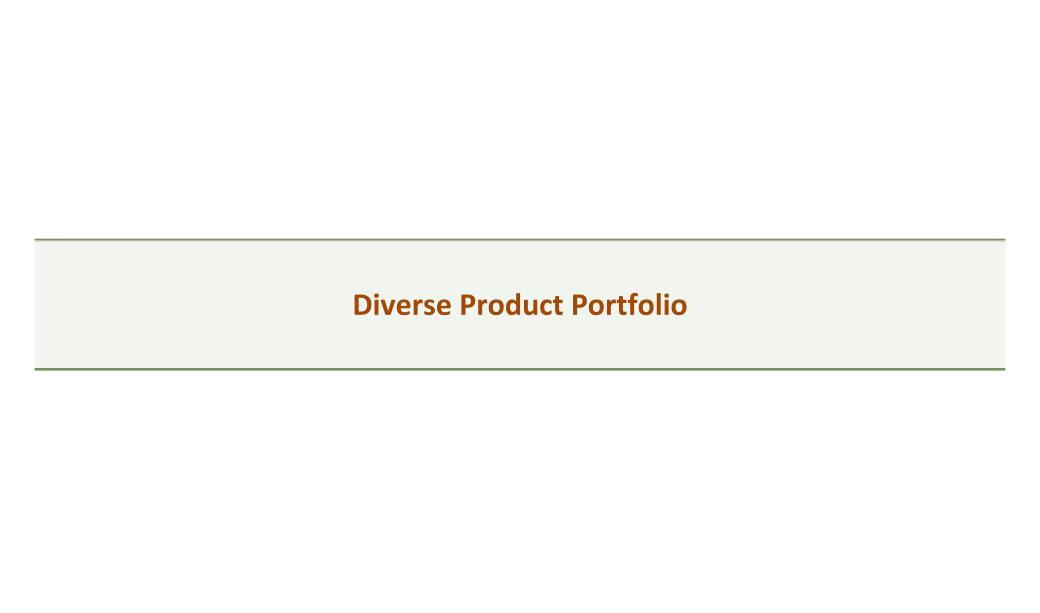


Manufacturing of Iron Castings



Research and Development:

 Our Gudur unit is recognised by Department of Scientific & Industrial Research, Government of India



Diverse Product Portfolio

Tractor Components

Commercial Vehicle Axle Components







Transmission







Centre/Differential Housing



Chassis Components Commercial Vehicle

Engine/Steering/Cab **Brackets & Support**



Bogie Suspension

Bracket

Conventional Suspension Bracket











Brake Chamber Mounting Bracket



Bearing Cap



Forward

Differential Carrier

Differential Case

(Flanzed)



Bell Hub w/ **Planetary Carrier**



Brake Drum

Powertrain Components

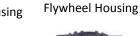


Rear Differential Carrier





Gearbox Housing







Exhaust Manifold

Bearing Flywheel Cap





Diverse Product Portfolio...

Off Highway Vehicles

















Differential Case

Converter Housing

Other Components

Steering Systems



Railways



Housing for Manual & Power Steering



Base Plates for Ballastless **Track Systems**



Brake Discs



Manufacturing Capabilities

Hawkeye Overview

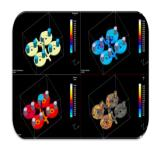


Factory floor



Technology Capabilities - Design, Tooling, Moulding, Machining and Inspection

Tool Optimization



MAGMAsoft for Metal flow simulation

Tool Design & Manufacturing



8 Vertical Machining Centers are available for tool making

Melting Facilities



Dual-Trak Medium Frequency
Induction Furnaces

Chemical Analysis



Optical Emission Spectrometers from Switzerland

Moulding Sand Preparation



Automated Sand Preparation Systems

Mixers & Coolers from Kuenkel-Wagner, DISA & Simpson



Moulding Facilities





Kuenkel-Wagner High Pressure Moulding Line & ABP Presspour, Ponneri Plant



DISA Flex 70HS & DISA Flex 90 High Pressure Moulding Lines & Inductotherm Visipour Tundish, Gudur Plant

Certified for Standards in Manufacturing Process

Quality Certification - IATF 16949





Quality Certification – ISO 9001





EOHS Certification - BS OSHAS 18001





EOHS Certification - ISO 14001





Certified for Standards in Manufacturing Process

Energy Management System – ISO 50001









Experienced Directors and Professional Management Team



Mr.D. Sesha Reddy , Chairman and Non-Executive Independent Director



• Ms. P. Divya, Non – Executive & Non - Independent Director



Mr. R. Mohan Reddy, Non-Executive Independent Director



Mr. P. Deepak, Managing Director and Chief Executive Officer



Mr. A. Balasubramanian, Non-Executive Independent Director



 Mr. S. K. Sivakumar, Company Secretary and Group Chief Financial Officer



Mr. P. Vijaya Bhaskar Reddy, Whole Time Director and Chief Financial Officer

Employee Welfare

Social Welfare

Environment

Recognition For Long Associations



Annual Sports Competitions



Attendance Awards



Blood Donation Camps



Health Camps



Support to Schools



Tree Planting



Building with bricks made out of waste black sand

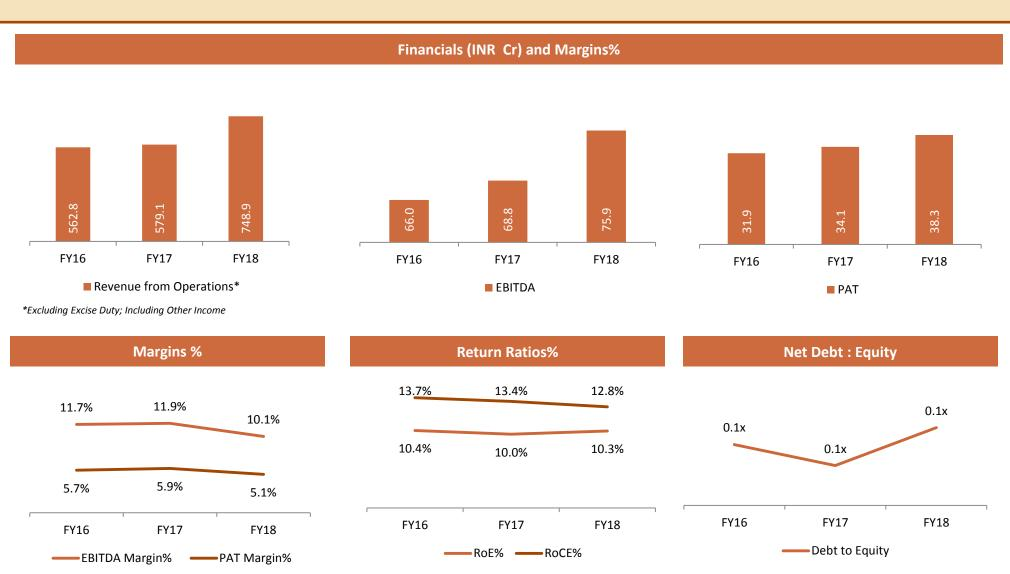


Together, Towards Green





Robust Financials

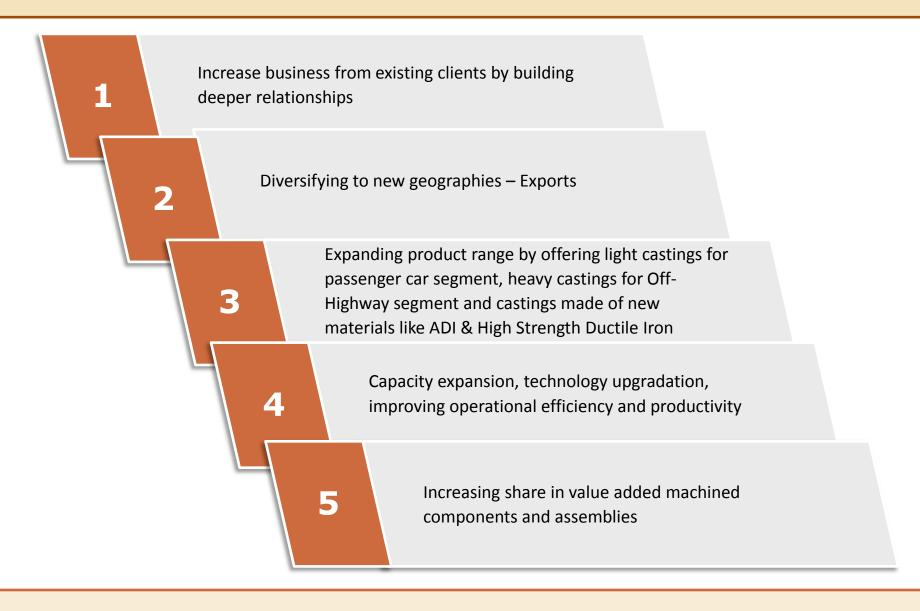


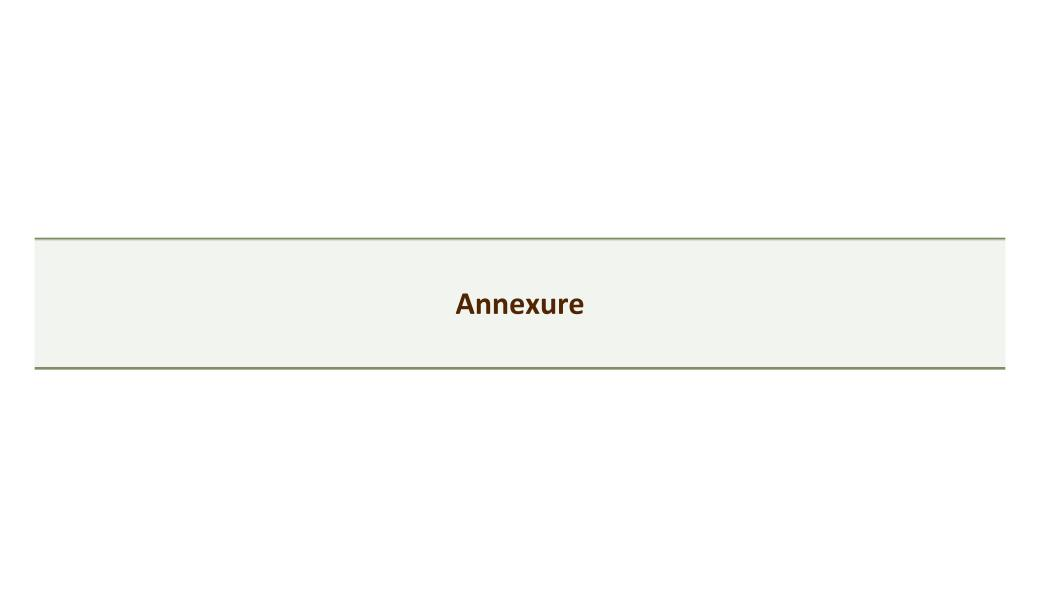
Source: Consolidated Audited Financial Statements; FY16 figures are in Indian GAAP, FY17 and FY18 figures are in Ind AS RoCE= EBIT / (Gross Debt + Shareholder's Equity)

16
EBITDA = Profit Before Tax + Finance Cost + Depreciation



Our Strategy





Consolidated Balance Sheet (INR Lakh)

PARTICULARS	As at 31st March 2018*	As at 31st March 2017*	As at 31st March 2016
ASSETS			
Non-Current Assets			
Property, Plant and Equipment	26406.08	27131.69	27416.19
Capital Work-in-Progress	4826.29	1238.47	978.58
Other Intangible Assets	30.31	17.06	39.68
Financial Assets:			
(i) Investments	54.07	11.12	8.74
Other Non-Current Assets	881.88	209.72	221.01
Total Non-Current Assets	32198.63	28608.06	28664.20
Current Assets			
Inventories	11116.16	9405.00	7400.6
Financial Assets:			
(i) Trade Receivables	11723.03	7596.93	6654.76
(ii) Cash and Cash Equivalents	5544.44	5344.20	5280.28
(iii) Bank balances other than (ii) above	13.42	15.25	
Other Current Assets	3351.25	3659.90	3655.34
Total Current Assets	31748.30	26021.28	
Total Assets	63946.93	54629.34	51655.18
EQUITY AND LIABILITIES			
Equity			
Equity Share Capital	1740.02	1740.02	1740.02
Other Equity	35004.76	32167.13	28768.74
Non-Controlling Interest	271.00	164.00	164.00
Total Equity	37015.78	34071.15	30672.76
Liabilities			
Non-Current Liabilities			
Financial Liabilities:			
(i) Borrowings	3000.00	-	646.15
Deferred Tax Liabilities (Net)	4094.94	4002.38	3851.34
Total Non-Current Liabilities	7094.94	4002.38	4497.49
Current Liabilities			
Financial Liabilities:			
(i) Borrowings	6782.24	7340.52	7385.24
(ii) Trade Payables	9440.03	6935.91	4866.43
Other Current Liabilities	3271.78	2117.76	
Provisions	342.16	161.62	
Total Current Liabilities	19836.21	16555.81	
Total Equity and Liabilities	63946.93	54629.34	

Consolidated Profit & Loss Statement (INR Lakh)

PARTICULARS	For the Year ended	For the Year ended	For the Year ended
	31st March 2018*	31st March 2017*	31st March 2016
Income:			
Revenue from Operations	76006.57		62460.48
Other Income	431.59	454.67	208.94
Total Income (I+II)	76438.16	64219.01	62669.42
Expenses:			
Cost of Materials Consumed	35139.95	25227.01	26550.43
Changes in Inventories of Finished Goods & Work-in-Progress	-164.29	-829.02	-1566.43
Excise Duty	1552.53	6308.57	6390.81
Employee Benefits Expense	4615.04	4129.47	3942.01
Finance Costs	292.35	615.15	696.37
Depreciation & Amortisation Expense	1592.93	1342.38	1285.83
Other Expenses	27706.58	22505.25	20751.17
Total Expenses	70735.09	59298.81	51659.38
Profit Before Exceptional Items and Tax (III-IV)	5703.07	4920.20	4619.23
Exceptional Items	-	-	-
Profit before Tax (V-VI)	5703.07	4920.20	4619.23
Tax Expenses:			
(1). Current Tax	1783.90	1333.70	1015.04
(2). Defferred Tax (Others)	92.94	175.12	417.26
	1876.84		1432.3
Profit for the Period (VII-VIII)	3826.23	3411.38	
Other Comprehensive Income			
A. (i) Items that will not be reclassified to Profit or Loss			
- Remeasurement of Defined Benefit Plans	70.64	19.86	-
(ii) Income tax relating to items that will not be reclassified to Profit or Loss	-24.45		_
(, , , , , , , , , , , , , , , , , , ,			
B. (i) Items that will be reclassified to Profit or Loss	-	-	-
(ii) Income tax relating to items that will be reclassified to Profit or Loss	-	-	-
Total Other Comprehensive Income, net of taxes	46.19	12.99	
Total Comprehensive Income for the period (IX-X)	3780.04	3398.39	3186.93
Earnings per Equity Share:			
(1). Basic	4.40	3.92	3.66
(2). Diluted	4.40		